

### Table of contents

- z Introduction
- 3 Facts and figures
- 4 .pl domain names active in DNS

Domains in .pl domain registry

Transfers

Renewal of a domain name for a consecutive billing period

- Domain names released from the .pl domain registry
- New names in the .pl domain registry
- Registrants of .pl domain names

Registrants in the .pl domain registry

Place of residence of .pl domain name registrants

12 Additional services of .pl domain registry

DNSSEC

IDN

Options

15 Registrars of .pl domain names

NASK Partner Programme



## Introduction



Jarosław Olchawski

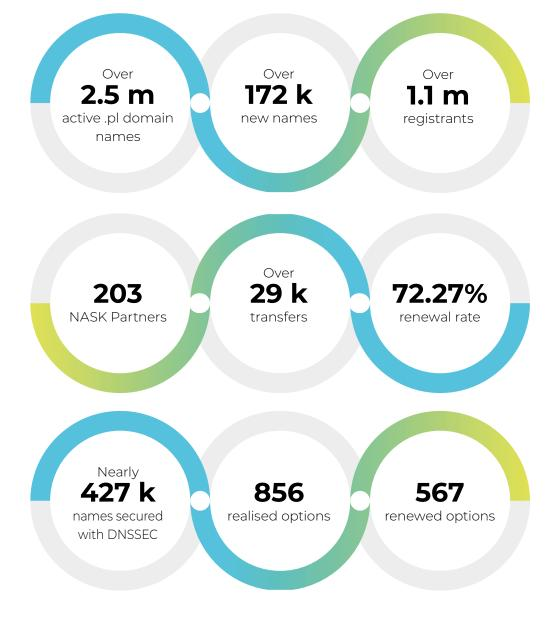
Deputy Director of .pl Domain Registry

Dear Readers,

At the end of the third quarter of 2023, in the .pl domain name registry 2 528 809 domain names active in DNS were maintained, by 10 423 more compared to the previous quarter. The number of .pl domain name registrants increased by 6 864, and at the end of September amounted to 1 125 390. In the discussed period, there was an increase in the number of renewals. 409 064 names were renewed, 944 more than in the previous quarter. The renewal rate decreased by 0.31 p.p. and stood at 72.27%. In the third quarter of 2023, the .pl domain name registry cooperated with 203 registrars from 23 countries. As compared to the previous quarter, 5 new Partners were gained.

The **Q3 2023** report has been supplemented with additional statistical data, showing a year-on-year comparison for new registrations and renewals, including, among others, percentage changes.

More data from **Q3 2023** can be found in the report from the .pl domain registry. I invite you to read the report!



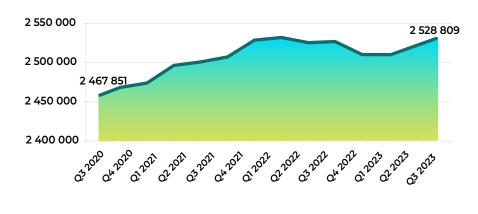
Facts and figures



https://dns.pl/en/become\_registrar\_domain\_pl

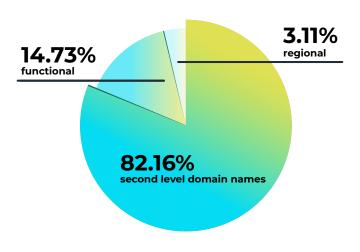
Domains in .pl domain registry

Number of .pl domain names in DNS



At the end of September 2023, in the .pl domain registry, **2 528 809** names active in DNS were maintained. Compared to the previous quarter, the number increased by **10 423** names.

Number of domain names active in DNS as divided into the type of zone, Q3 2023

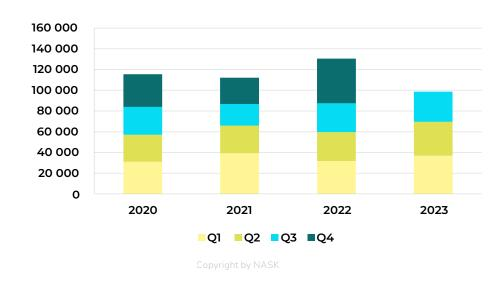


Convright by NAS

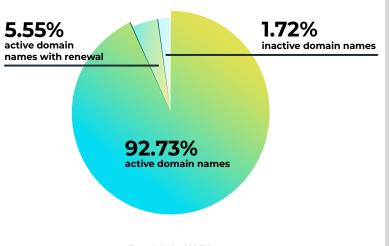
In the analyzed period, the number of names active in DNS and maintained directly in the .pl domain increased by **14 699**, and at the end of the quarter amounted to **2 077 786**. The number of names in functional domains increased by **732** and at the end of the quarter amounted to **372 463**. However, the number of names in regional domains decreased by **5 008** and at the end of the quarter amounted to **78 560**.

Transfers

Number of .pl domain name transfers Division of transfers, Q3 2023



In the third quarter of 2023, 29 235 transfers of .pl domain name service were carried out, 318 daily average.



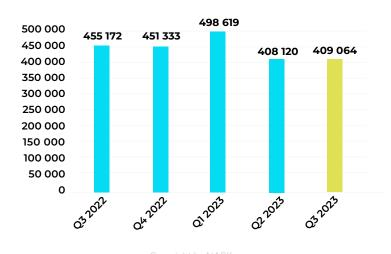
1623 transfers with renewal

in Q3 2023

of which 503 after the end of the previous billing period

Renewal of a domain name for a consecutive billing period

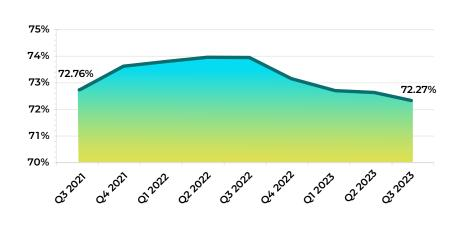
# Number of renewed .pl domain names



Structure of renewed .pl domain names, Q3 2023



Renewal rate of .pl domain names



Copyright by NASk

At the end of September 2023, the renewal rate amounted to **72.27%**. It decreased by **0.31 p.p.** compared to the second quarter.

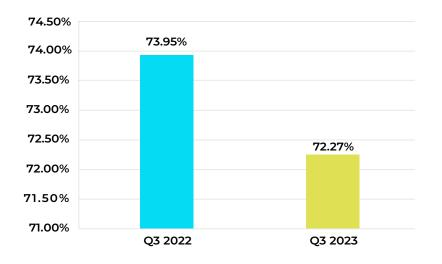


**409 064** renewals in Q3 2023

For **3 485** names the end of the billing period was postponed by an individually defined number of days.

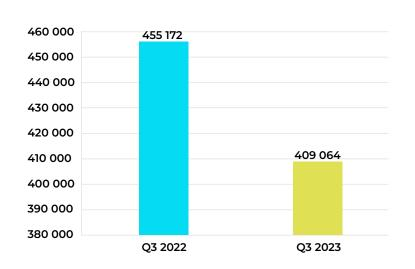
Renewal of a domain name for a consecutive billing period

Renewal rate of .pl domain names (year-on-year)



Copyright by NASK

Number of renewed .pl domain names (year-on-year)



Copyright by NASK

by 1.68 p.p.

decreased the percentage of renewals, as compared Q3 2023 to Q3 2022

by 10.13%

fewer names were renewed in Q3 2023 than in O3 2022

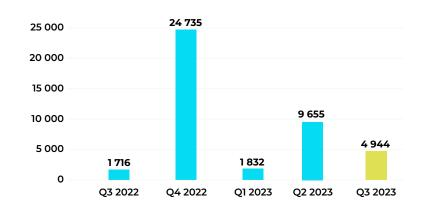


# Domain names released from the .pl domain registry

Number of .pl domain names released due to lack of renewal

Number of .pl domain names released after previous deletion





right by NASK Copyright by NA

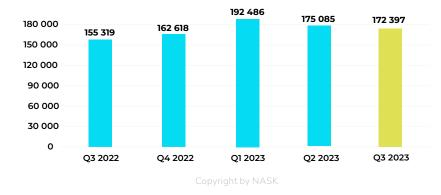
152 799
domain names
released due
to lack of renewal

4 944
domain names
released after
previous deletion

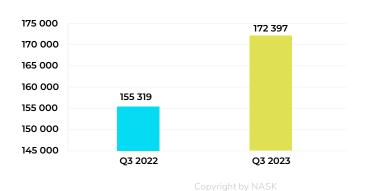


### New names in the .pl domain registry

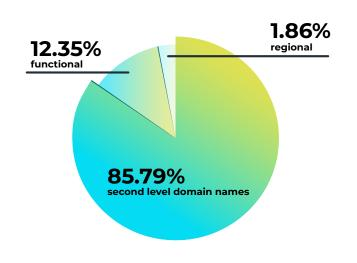
# Number of .pl domain name registrations



Number of .pl domain name registrations (year-on-year)



.pl domain name registrations as divided into a type of zone, Q3 2023



Copyright by NASK

From the beginning of July to the end of September 2023, **172 397** .pl domain names were registered, **over 2.6 thousand** fewer than in the preceding quarter.



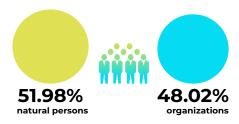
1874
daily average
number of
pl domain name
registrations

by 11% more .pl domain names were registered in Q3 2023 than in Q3 2022

### Registrants of .pl domain names

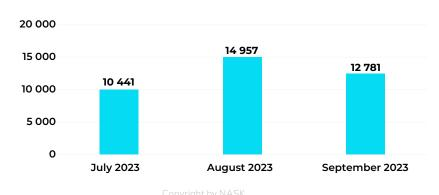
Registrants in the .pl domain registry

Division of .pl domain name registrations for the type of registrant, Q3 2023



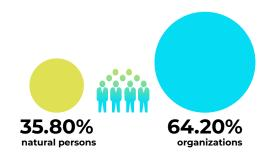
Copyright by NASK

Number of changes of .pl domain name registrants, Q3 2023



At the end of September 2023, the .pl domain registry had **1 125 390** unique registrants. In the third quarter of 2023, **6 864** entries concerning registrants were added to the registry.

.pl domain names, active in DNS, as divided into the type of a registrant, Q3 2023



Lopyright by NASK

2.25 .pl domain names fell for one registrant on average

There were

38 179
changes of
.pl domain name
registrants

**64.26%** of registrants were organizations, and

**35.74%** were natural persons

### Registrants of .pl domain names

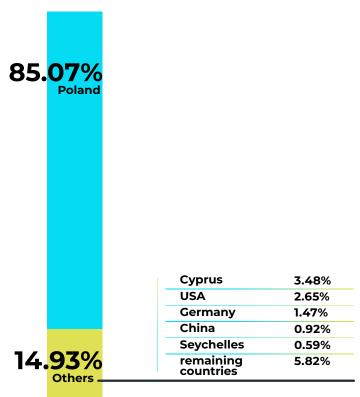
Place of residence of .pl domain name registrants

Division of .pl domain names active in DNS for a registrant's country, Q3 2023

90.40%
Poland

Germany	1.77%
USA	1.13%
Netherlands	0.84%
Great Britain	0.61%
Seychelles	0.47%
China	0.45%
Czech Republic	0.45%
Italy	0.36%
France	0.35%
Ukraine	0.25%
remaining countries	2.92%

Division of .pl domain name registrations for a registrant's country, Q3 2023

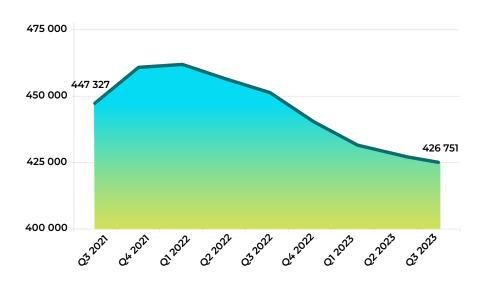


right by NASK Copyright by NA

### Additional services of .pl domain registry

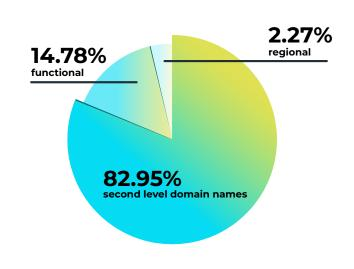
**DNSSEC** 

Number of the .pl domain names secured with DNSSEC



Copyright by NASK

.pl domain names secured with DNSSEC as divided into a type of zone, Q3 2023



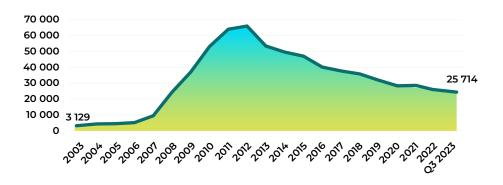
Copyright by NASK



### Additional services of .pl domain registry

IDN

Number of .pl IDNs active in DNS



Number of registrations of .pl IDNs



Copyright by NASK

Copyright by NASK

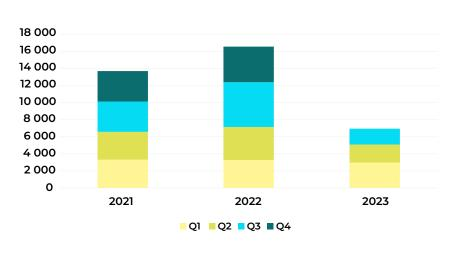
At the end of September 2023, in the .pl domain name registry, **25 714** names with national diacritic signs (IDN) were registered, which constituted **1.02%** of all .pl domain names active in DNS.



### Additional services of .pl domain registry

### **Options**

#### Number of WLS registrations



Copyright by NASk

In the third quarter of 2023, **2 156** agreements on option for registration of a .pl domain name were concluded, and **567** were renewed for a consecutive 3-year period.

**856** existing option agreements were completed with a domain name being provided for registration.

Since the launching of the service of option for registration, over **278 k** agreements have been concluded, **42.95%** thereof being completed with the provision of a .pl domain name for registration.

2004



### Registrars of .pl domain names

NASK Partner Programme

Division of Partners for their place of residence, Q3 2023



Copyright by NASK

Division of .pl domain names for Partner's registered office, Q3 2023



Copyright by NASK

130 registrars, servicing totally nearly 1.6 million .pl domain names, had their registered offices in Poland. 49 registrars, seated in other European countries, were handling over 573 thousand .pl domain names, whereas 24 registrars from outside of Europe were operating nearly 371 thousand .pl domain names.

At the end of September 2023, **203** registrars from **23** countries participated in the NASK Partner Programme.

